Apple market Review season 2016/17

PROGNOSFRUIT CONGRESS 2017 HELWIG SCHWARTAU, AMI



What did we learn in 2016/17?



- We didn't stop the negative consumption trend.
 - ✓ Golden and Jonagold are not modern, we need new varieties.
 - ✓ Increasing market shares for Club varieties and organic apples
- A lot of export markets were unstable...
 - ✓ Russia extended ban to the end of 2018
 - ✓ Exports to Northern Africa were decreasing.
 - ✓ Only slightly increasing exports to Asia, exception India
- Minimum price für processing apples!
- Same prices for table apples as last year, but better quality
 and less processing apples in storage

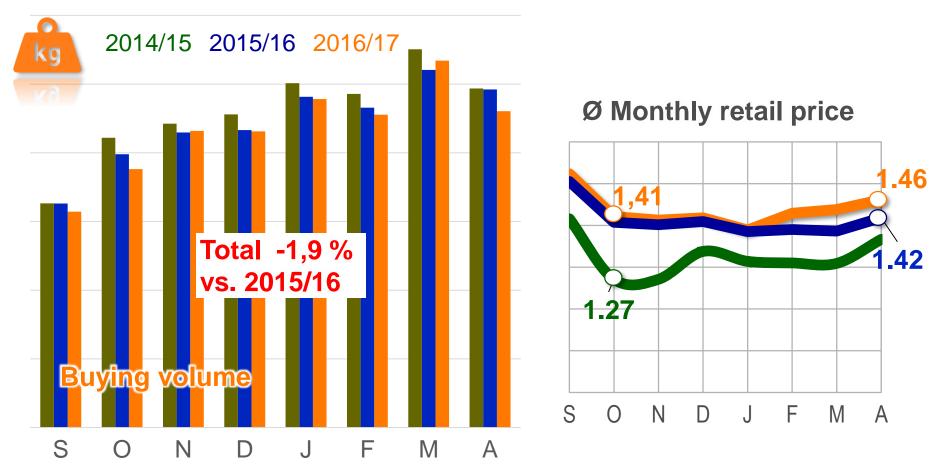
 Higher turnover/ha



Less EU apple consumption



Germany, Italy, Spain, France – Monthly consumption and retail price (EUR/kg)

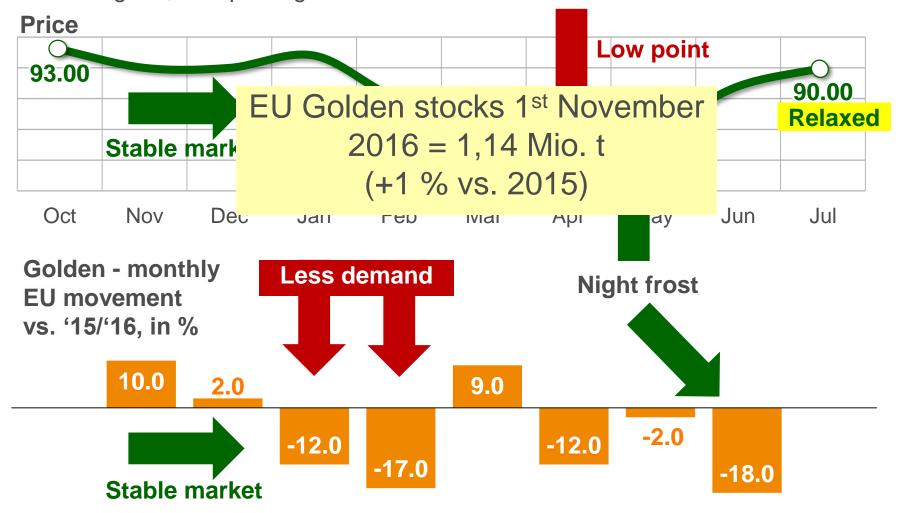


AUT, UK, BEL, NL, FRA, ITA, SP, GER = Consumption 2016 vs. 2015 = -1.6%

Golden Delicious – Season 2016/17



French Golden Delicious, price 75-80 mm one layer – ex. region in EUR/100kg net, incl. package

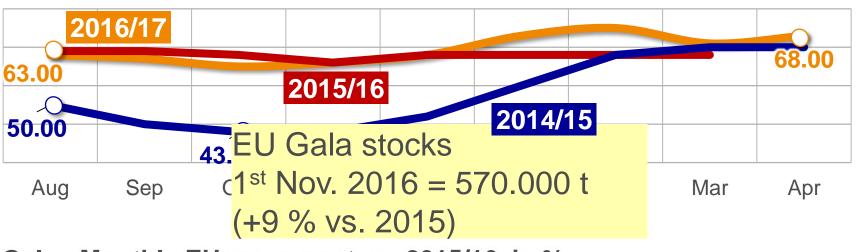


Royal Gala – Season 2016/17



South Tyrol Gala 70-75 mm, price ex. region in EUR/100kg, excl. package





Gala - Monthly EU movement vs. 2015/16, in %

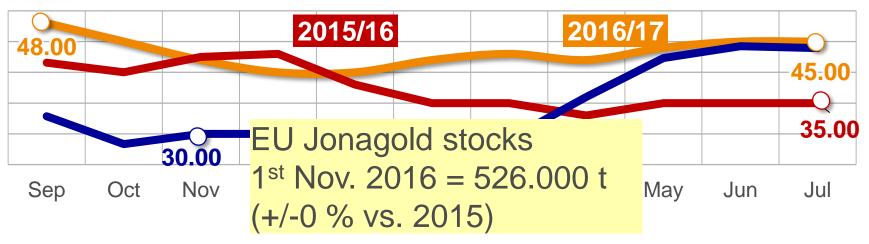


Jonagold – Season 2016/17



Dutch Jonagold 70-80 mm, price ex. region in EUR/100kg net, excl. package

Price



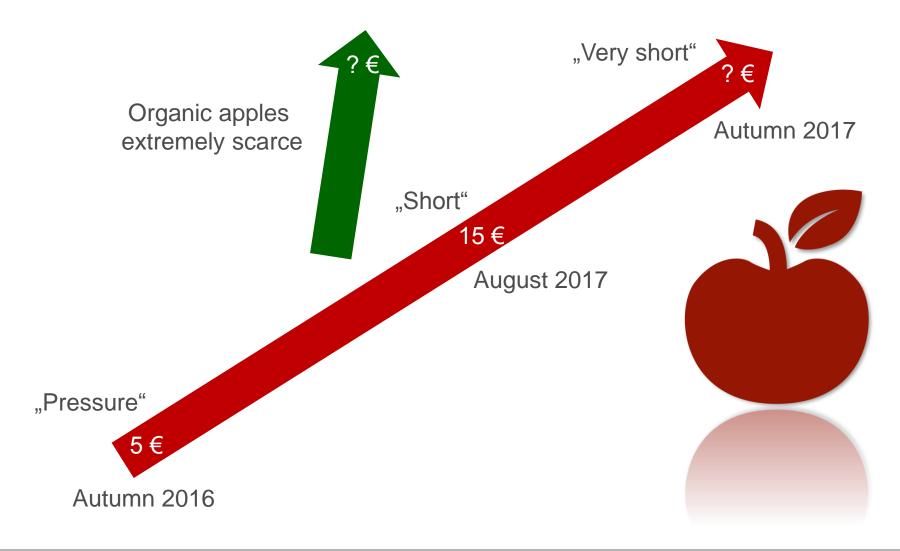
Jonagold - Monthly EU movement vs. 2015/16, in %



Processing - incredible development



Price for Polish processing apples, free industry in EUR/100kg



Apple market Outlook season 2017/18

PROGNOSFRUIT CONGRESS 2017 HELWIG SCHWARTAU, AMI



What is to be expected?



Basic points

- Lowest crop since 2007
- Producers expect a high price level



- Be careful, the consumption could switch to other products
 We don't want: Pressure in spring 2018, based on too many apples
- Do we get more oversea imports?
 Certainly we will have less EU exports! 300.000 tons?
- Processing We will have a very short supply, price > 20 EUR?

Balanced market – which is the right price level and starting price?

Have a look at the crystal ball!

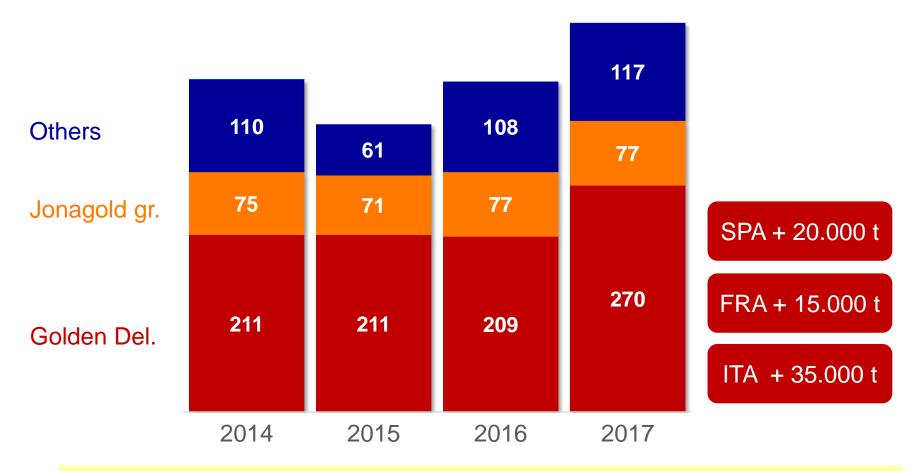




Only more Golden Delicious

EU 28: Apple stocks 1st July, in 1.000 t



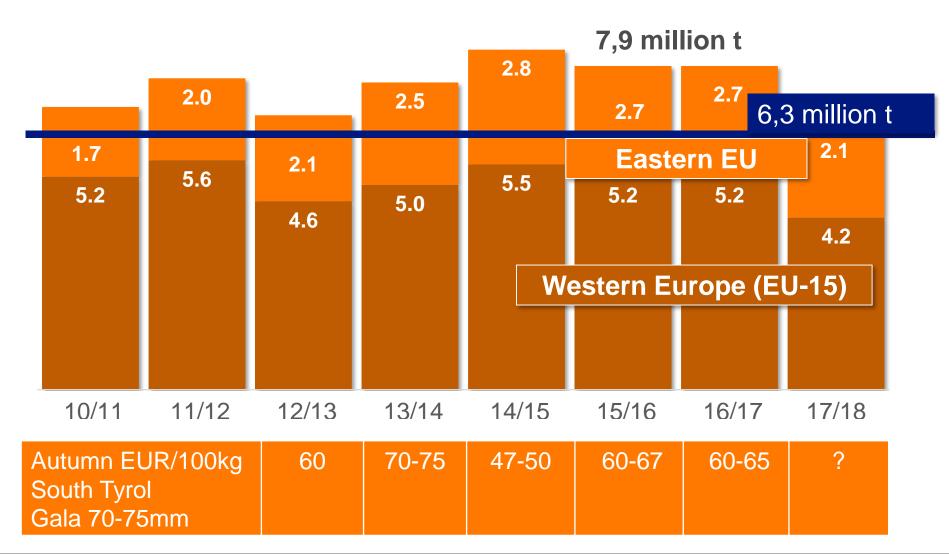


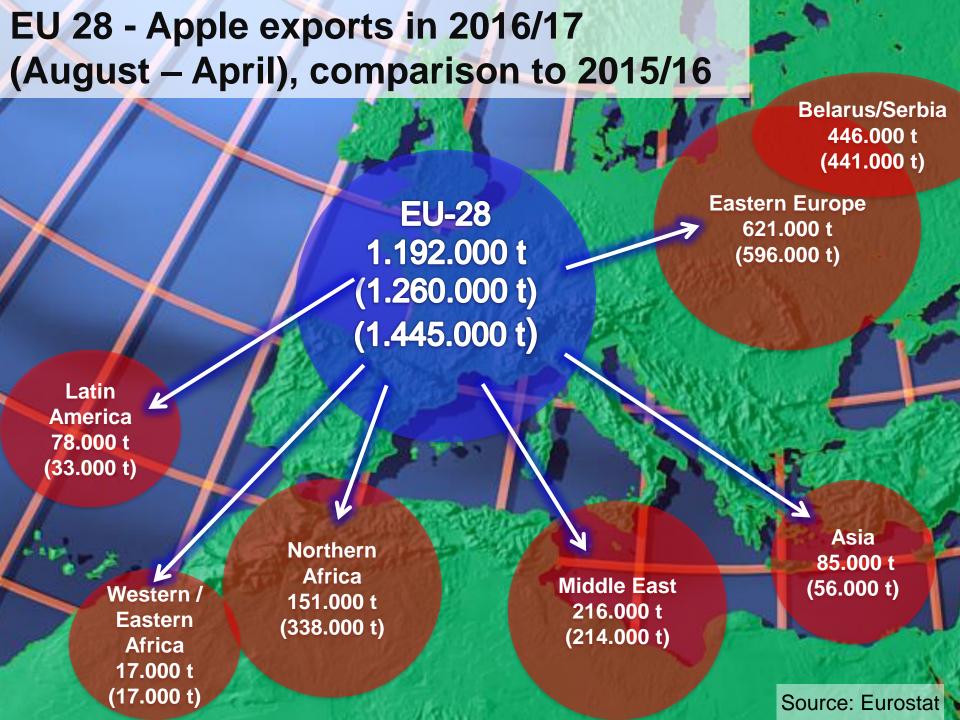
Overseas: Low demand (competiton Red Jonaprince) with higher stocks

Extremely small table apple volume



EU 28: Estimated apple volume for fresh market, in million tons

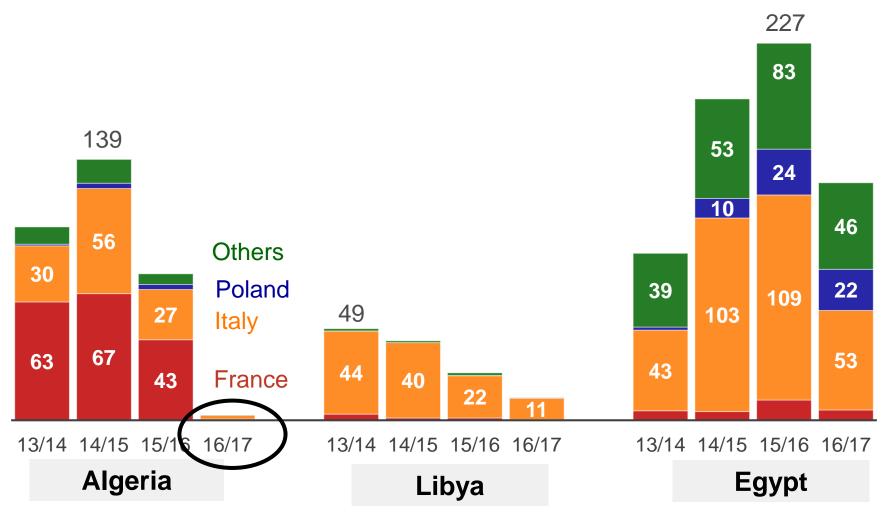




Northern Africa – imports decreased



EU apple exports - August till April, in 1.000 t



Price 1st December 2012 (EUR/100kg)

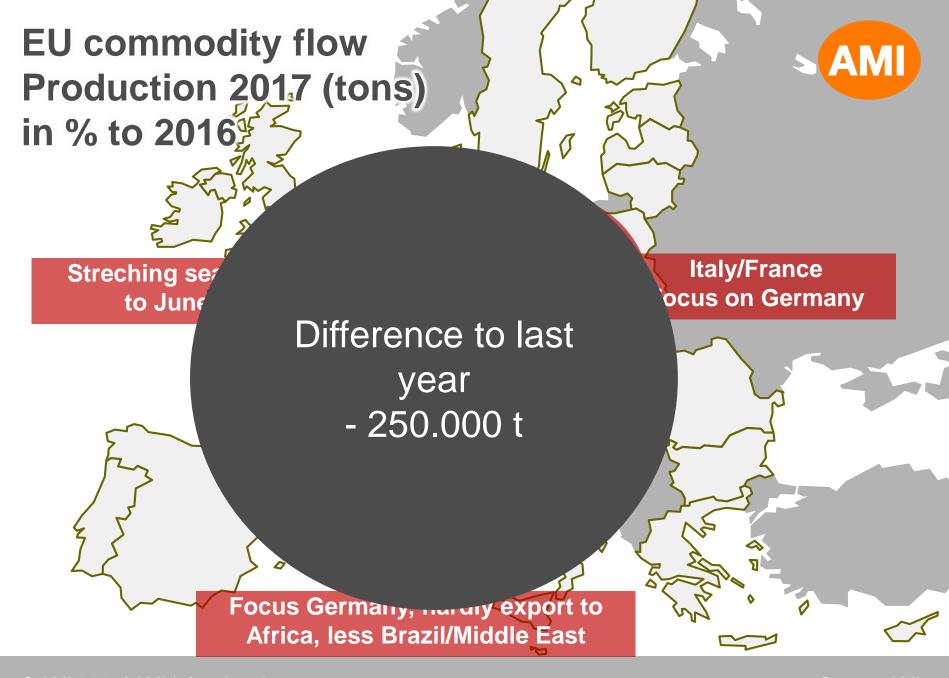
EstimatiNiederelbe Elstar 75-80 mm 75,-

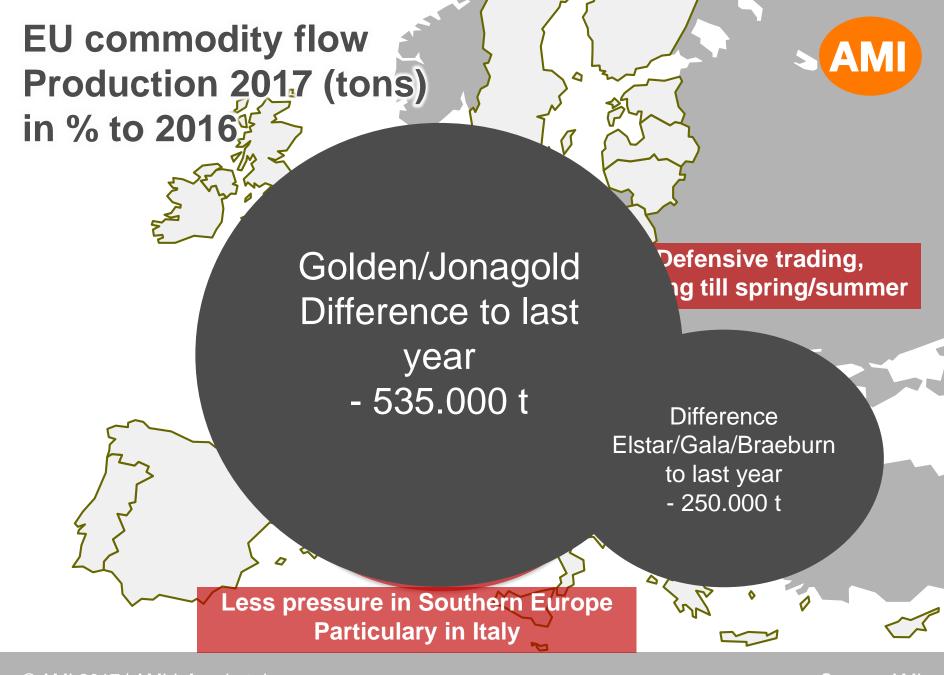
EU stocks 1 South Tyrol Gala 70-75-80 mm 60/73,-South Tyrol Golden 75-80 mm 60,-, Dutch Jonagold 75-80 mm 45/50,-.











Lucky bag - Austrian apple market



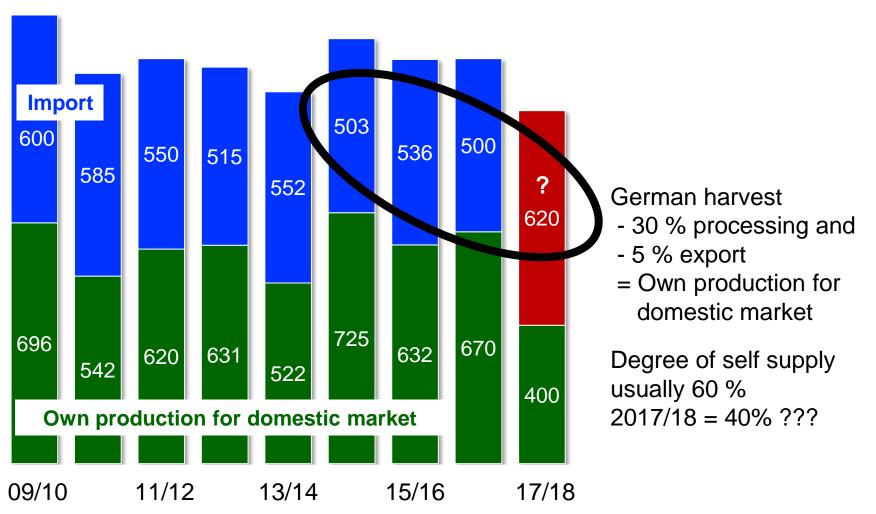
Austrian apple market, in tons

. .	2015/16	2010/17				
Stocks 1st Nov.	lov. 129.000		Δustrian frui	it consumption		
- Processing	7.000	2.000	(most important 10 fruits)			
- Export Aug-April	66.000	29.000	4./1. quarter,	in 1.000 t		
- Import Aug-April	13.500	63.000	144	142		
Domestic market	69.500	63.000				
		Others	111	106		
Winner – Retailer Retail price 2016/17 = 1,50 EUR/kg (+8,7%)	g	Apples	33 2015/16	36 2016/17		

German market open for apple exports

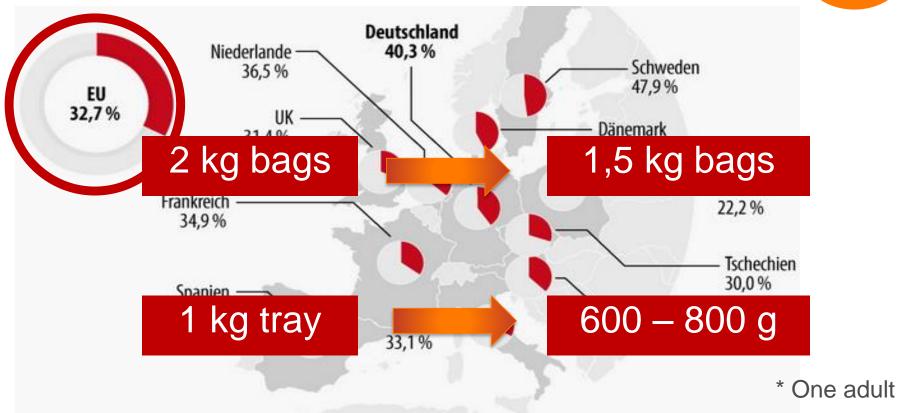


German market, share of own and import apples, in 1.000 t



More single households in Europe (2014)*





Special situation in Germany - 75 % households consist of one/two adults

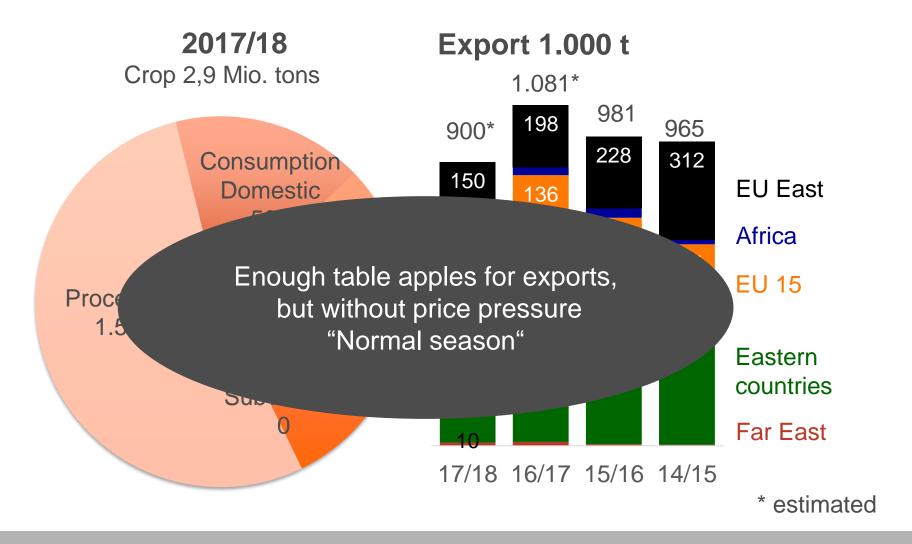


Provide more smaller packages Chance for higher turnover

Poland – Supply and demand now in line?

AMI

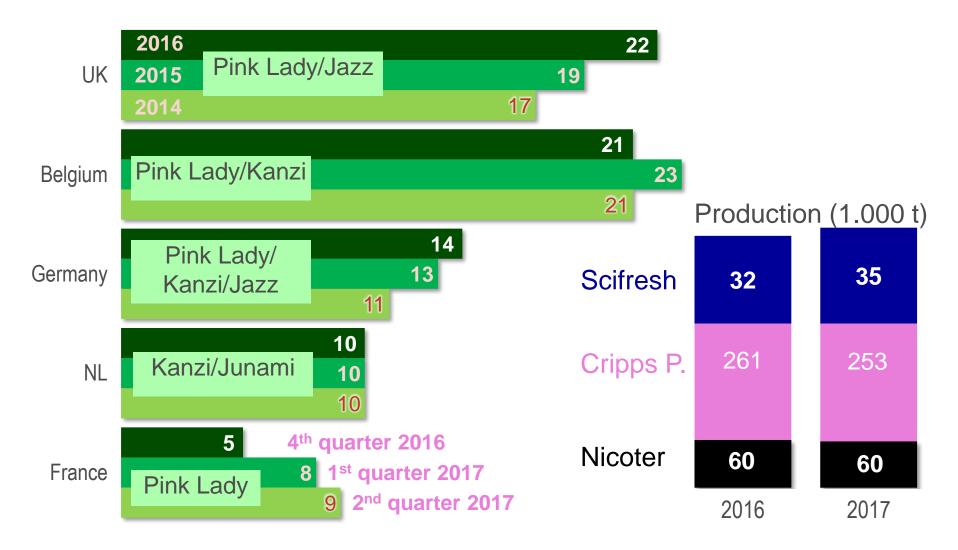
Estimation - Application apple crop (1.000 t)



European consumers like Club varieties



Market shares for club varietes, turnover in %

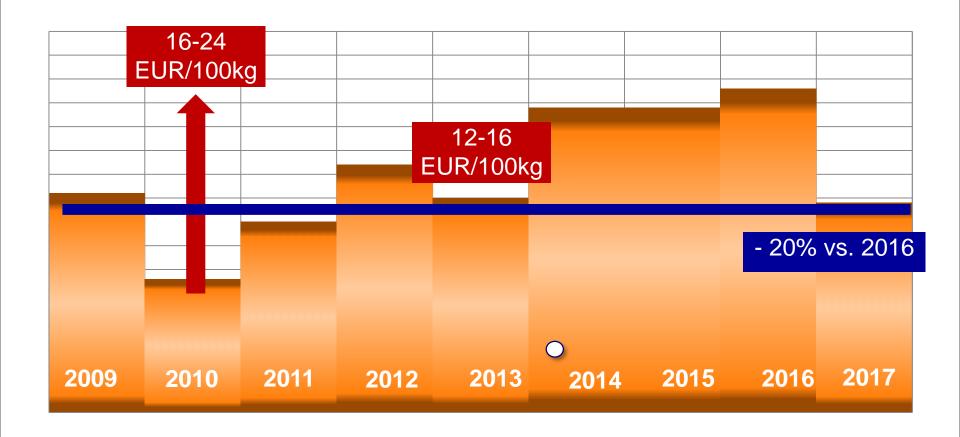


Processing – Very short volume



Caculation apple harvest for processing.

(Volume EU/Turkey/Ukraine/Moldova/Serbia)



Processing index value, in %



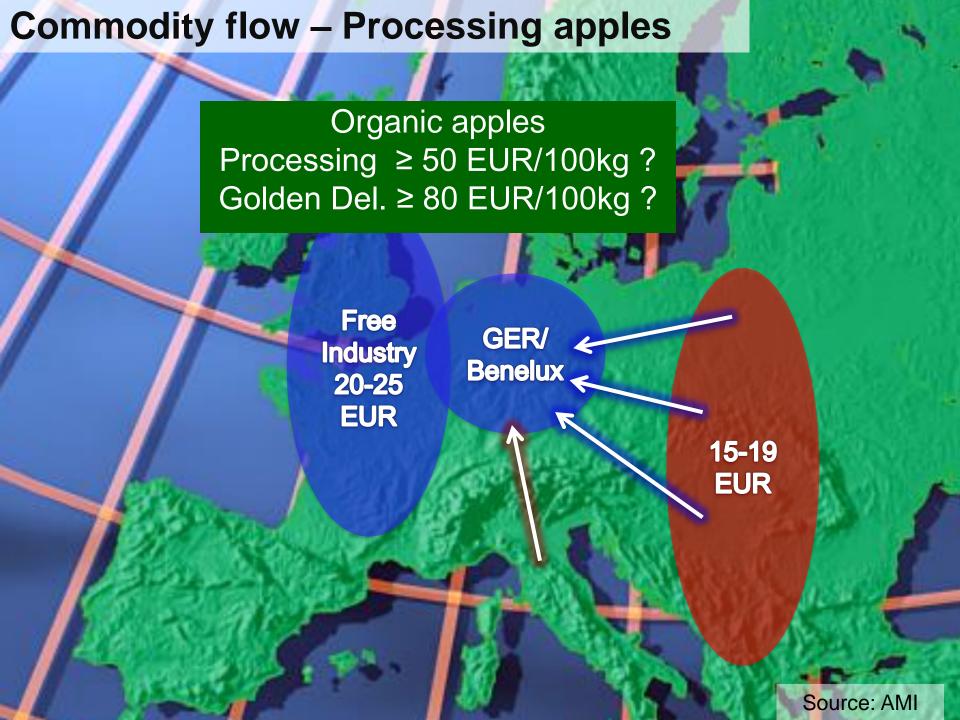
Supply for processing, EU 28 and bordering Eastern countries Index, Ø 2010 to 2017 equals 100

Region	2010	2011	2012	2013	2014	2015	2016	2017
East. Europe	85	89	93	104	96	101	127	128
EU 28	78	91	104	92	118	118	113	83
Total	80	90	101	95	113	114	116	94

Process. apple (Sep/Oct)						
GER prod.org. Ø EUR/100kg	15	16	6	13	5-8	19-23
POL free indus. EUR/100kg	12-13	12-14	3-5	11-13	5-6	17-19

Eastern Europe: Turkey, Ukraine, Moldova and Serbia


EU 28, including German and Polish backyards



Prospect for 2017/18



- Lowest EU crop of the last years
 - Gap in Golden/Jonagold (last part of season)
 - Increasing prices for processing apples expected
- Table apples Export minus 300.000 t?
 More oversea imports?
- German market for export countries in focus
- Polish production minus 1 Mio t, but still enough table apples for export
- 500.000 t less Italian apples, stable domestic market
- High price level ——— Long season, remember...



Thanks a lot for your attention.

HELWIG SCHWARTAU, AMI, BÜRO HAMBURG

Helwig.Schwartau@AMI-informiert.de +49 (0)40-6505595-0

